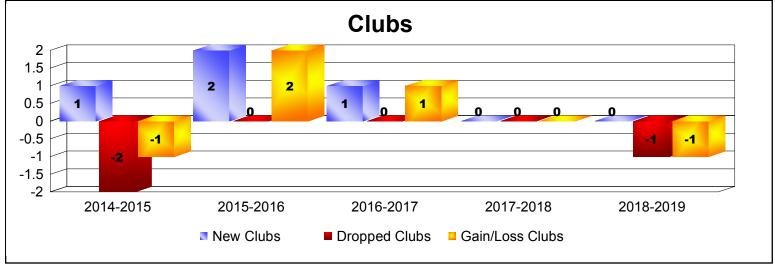
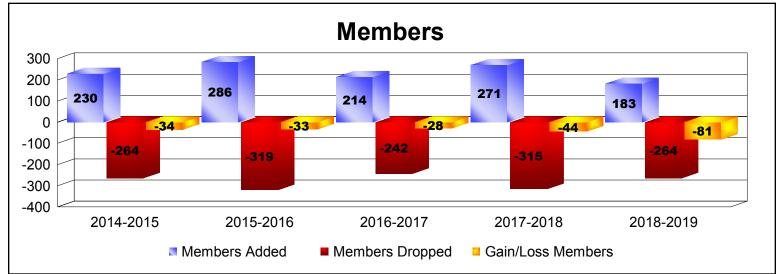
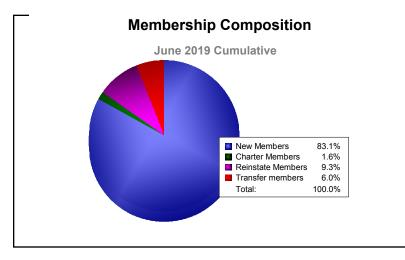
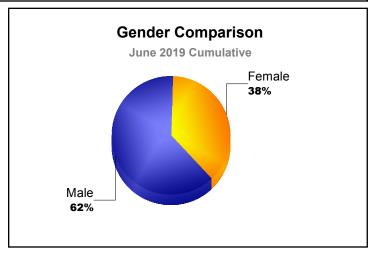
District 5M 9 As of June 2019 Cumulative

Year	New Clubs	Dropped Clubs	Gain/ Loss Clubs	New Members	Charter Members	Reinstate Members	Transfer Members	Total Member Added	Total Members Dropped	Gain/ Loss Members
2014-2015	1	-2	-1	175	28	17	10	230	-264	-34
2015-2016	2	0	2	209	53	9	15	286	-319	-33
2016-2017	1	0	1	158	34	14	8	214	-242	-28
2017-2018	0	0	0	236	2	13	20	271	-315	-44
2018-2019	0	-1	-1	152	3	17	11	183	-264	-81
Average	1	-1	0	186	24	14	13	237	-281	-44









MBR0065 Page 1 of 1 10/3/2019 3:06:46PM